PMEX UPDATE



Take Profit

Take Profit

4170.83 - 4158



WTI

-0.26%



Entry Stoploss **Take Profit** 84.7 - 85 83.95 85.97 - 86.35

BUY

BUY

The scrip is trading below its 50 DMA. The RSI resides at 42.



Entry Stoploss **Take Profit** 1,996.50 0.08% 1988 - 1994 1,980.2 2008 - 2017

The scrip is trading above its 200 DMA. The RSI resides at 69.



Entry Stoploss Take Profit 906.3 - 907.86 904.14 915.44 - 923.02

BUY

The scrip is trading above its 50 MA (4-hourly). The RSI resides at 60.

	COPPER	LEN RISK	SELL				
夏			Entry	Stoploss	Take Profit		
	3.59	0.13%	3.6092 - 3.6003	3.64	3.578 - 3.572		

The scrip is trading above its 50MA (4-hourly). The RSI resides at 43.

	DOW	RISK -0.24%	SELL				
	DOW		Entry	Stoploss	Take Profit		
	33,069		33229 - 33149	33,371	33008 - 32928		

The index is trading below its 200 DMA. The RSI resides at 34



BRENT

-0.30%

Entry Stoploss 89.06 - 89.56

88.40 90.65 - 91.11

The scrip is trading below its 50 MA (4-hourly). The RSI resides at 44.



GAS 3.38

-0.56%

BUY **Entry** Stoploss Take Profit 3.344 - 3.366 3.30 3.415 - 3.45

BUY

The scrip is trading above its 50 DMA. The RSI resides at 66.



SILVER 23.13

0.51%

22.923 - 23.029

Entry

Entry

4213.99 - 4192.41

Stoploss Take Profit 22.73 23.246 - 23.394

BUY

The scrip is trading above its 50MA (4-hourly). The RSI resides at 54.



COTTON

S&P 500

4,181

83.83

0.05%

SELL Entry Stoploss Take Profit 84.38 - 84.13 84.73 83.35 - 82.91

SELL

Stoploss

4,236

The scrip is trading below its 50MA (4-hourly). The RSI resides at 43.

The index is trading below its 200 DMA. The RSI resides at 31.

-0.68%

Abbasi and Company (Private) Limited

PMEX UPDATE



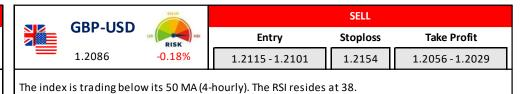


The index is trading below its 50 MA (4-hourly). The RSI resides at 33.

EUR-USD	RISK	SELL				
EUK-USD		Entry	Stoploss	Take Profit		
1.0548	-0.14%	1.0575 - 1.0566	1.0605	1.0531 - 1.0515		

The index is trading below its 200 MA (4-hourly). The RSI resides at 44.

	LICD IDV	ISK PER	BUY				
	USD-JPY		Entry	Stoploss	Take Profit		
	150.42	0.14%	150.05 - 150.29	149.54	150.63 - 150.87		
The scrip is trading above its 50MA (4-hourly) . The RSI resides at 64.							



Major Headlines

Oil dips after U.S. stockpiles climb, Middle East tensions in focus Stock Market Today: Dow ends lower on drag from Google,

Oil prices fell on Thursday after a rise in U.S. crude stockpiles and a climb in the dollar index, giving up some ground gained The Dow fell Wednesday, pressured by rising Treasury yields a day earlier when prices jumped on Middle East tensions. Brent crude futures declined by 28 cents or 0.3% to \$89.95 a barrel at 0340 GMT, while U.S. West Texas barrel. see more...

Gold prices rise amid Israel-Gaza conflict and US economic USD/JPY reaches yearly highs around 150.50 as US Dollar surges indicators

Gold prices experienced a slight increase today, influenced by the ongoing Israel-Gaza conflict and anticipation of key US economic indicators, including the US third-quarter GDP figures and the PCE price index. Spot gold increased by see more...

Boeing; yields resume rise

and Alphabet-led weakness in tech following disappointing quarterly results in its cloud business. The Dow Jones Industrial Average fell 0.3% or 105 points, the Nasdag fell 2.4%, the S&P Intermediate crude futures eased 18 cents or 0.2% to \$85.21 a 500 fell 1.4%. Alphabet Inc Class A (NASDAQ:GOOGL) slumped more than 9% after its see more...

USD/JPY is on an upward ascent, reaching its yearly highs. As the Asian session unfolds on Thursday, the pair is trading at a higher level, hovering around 150.50. The USD/JPY pair gains strength propelled by improved US Treasury yields, complemented by a risk-averse sentiment see more...

EUR/USD languishes near one-week low, just above mid-1.0500s as traders look to ECB

The EUR/USD pair remains on the defensive during the Asian session on Thursday and currently trades around the 1.0560 area, or a one-week low as traders keenly await the European Central Bank (ECB) rate decision. The ECB lifted rates for the 10th straight meeting in September, though signalled that a 14-month-long fight see more...

GBP/USD slides to over three-week low, further below 1.2100 mark on stronger USD

The GBP/USD pair extends this week's retracement slide from the vicinity of the 1.2300 mark and remains under some selling pressure for the third successive day on Thursday. The pair weakens further below the 1.2100 round figure, see more...

Abbasiand Company (Private) Limited

ECONOMIC CALENDAR



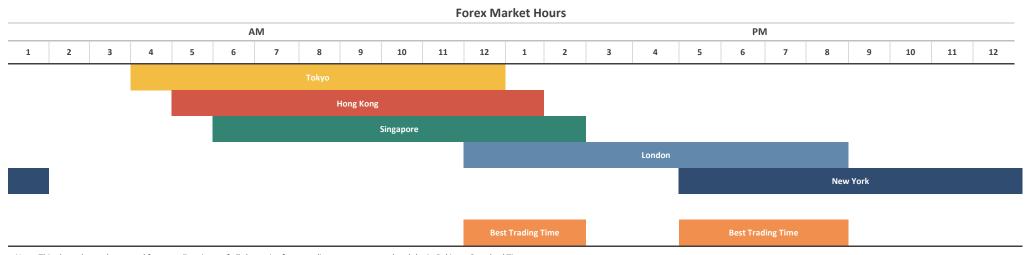
Event	Dates	Time	Currency	Importance	Actual	Forecast	Previous
S&P Global Services PMI (Oct)	24-Oct-23	6:45 PM	USD	High Volatility	50.9	49.9	50.1
Building Permits	25-Oct-23	5:00 PM	USD	High Volatility	1.471M	1.473M	1.541M
New Home Sales (Sep)	25-Oct-23	7:00 PM	USD	High Volatility	759K	680K	675K
Crude Oil Inventories	25-Oct-23	7:30 PM	USD	High Volatility	1.371M	-0.500M	-4.491M
Fed Chair Powell Speaks	26-Oct-23	1:35 AM	USD	High Volatility			
Deposit Facility Rate (Oct)	26-Oct-23	5:15 PM	EUR	High Volatility		4.00%	4.00%
ECB Interest Rate Decision (Oct)	26-Oct-23	5:15 PM	EUR	High Volatility		4.50%	4.50%
Core Durable Goods Orders (MoM) (Sep)	26-Oct-23	5:30 PM	USD	High Volatility		0.20%	0.40%
GDP (QoQ) (Q3)	26-Oct-23	5:30 PM	USD	High Volatility		4.20%	2.10%
Initial Jobless Claims	26-Oct-23	5:30 PM	USD	High Volatility		209K	198K
ECB Press Conference	26-Oct-23	5:45 PM	EUR	High Volatility			
Pending Home Sales (MoM) (Sep)	26-Oct-23	7:00 PM	USD	High Volatility		-1.30%	-7.10%
Core PCE Price Index (MoM) (Sep)	27-Oct-23	5:30 PM	USD	High Volatility		0.30%	0.10%
Core PCE Price Index (YoY) (Sep)	27-Oct-23	5:30 PM	USD	High Volatility		3.70%	3.90%

Source: Investing.com

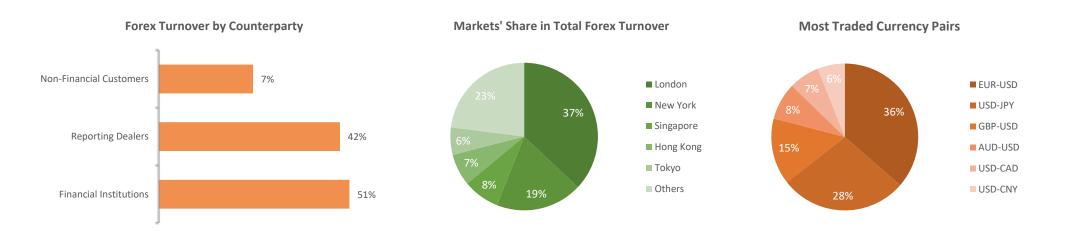
Abbasiand Company (Private) Limited

FOREX MARKETS' STATISTICS





Note: This chart shows the normal forex trading times of all the major forex trading centers across the globe in Pakistan Standard Time.



Sources: ACPL Research, Forexmarkethours, Dailyfx, Ig

Abbasiand Company (Private) Limited 4

DISCLAIMER

This report has been prepared by Abbasi and Company (Private) Limited and is provided for information purposes only. Abbasi and Company (Private) Limited (ACPL) is engaged in brokerage business of commodities futures in Pakistan and to provide the trading/ execution facility on Pakistan Mercantile Exchange (PMEX). There is risk of loss in trading in derivatives (futures). The author, directors and other employees of Abbasi and Company (Private) Limited and its affiliates cannot be held responsible for any loss in trading. Futures; futures on margin carries a high level of risk and may not be suitable for all investors. The high degree of leverage can work against the investor/ traders. Before deciding to invest in Commodity derivatives, you should carefully consider your investment objectives, level of experience, and risk appetite. The possibility exists that you could sustain a loss of some or all of your initial investment and therefore you should not invest money that you cannot afford to lose. You should be aware of all the risks associated with futures trading in commodities and other financial products. We take no responsibility for any loss made in investment on any instruments through us. In any event Abbasi and Company (Private) Limited, its affiliates, agents will not be liable to anyone for any loss made or action taken for investment/ trading. Abbasi and Company (Private) Limited, its affiliates, directors and employees cannot be held responsible for any loss in trading due to any problem in connectivity; failure of system; technical problem in the software or any other reason whatever.

All the reports/ recommendations/ trading calls/ opinions are advisory in nature and contains the opinions of the author, which are not to be construed as investment advices. The author, directors and other employees of Abbasi and Company (Private) Limited and its affiliates cannot be held responsible for the accuracy of the information presented herein or for the results of the positions taken based on the opinion

Derivatives trading involve substantial risk. The valuation of the underlying may fluctuate, and as a result, clients may lose their entire original investment. In no event should the content of this research report be construed as an express or an implied promise, guarantee or implication by, or from, Abbasi and Company (Private) Limited that you will profit or that losses can, or will be, limited in any manner whatsoever. Past results are no indication of future performance. The information provided in this report is intended solely for informative purposes and is obtained from sources believed to be reliable. Information is in no way guaranteed. No guarantee of any kind is implied or possible where projections of future conditions are attempted. Investments in securities market are subject to market risks, read all the related documents carefully before investing.

All rights reserved by Abbasi and Company (Private) Limited. This report or any portion hereof may not be reproduced, distributed, or published by any person for any purpose whatsoever. Nor can it be sent to a third party without prior consent of Abbasi and Company (Private) Limited. Action could be taken for unauthorized reproduction, distribution, or publication.

The research analyst, primarily involved in the preparation of this report, certifies that (1) the views expressed in this report accurately reflect his/her personal views about the subject commodity/index /currency pair and (2) no part of his/her compensation was, is or will be directly or indirectly related to the specific recommendations or views expressed in this report.

DISCLOSURE

Following exchange rates are used to convert investment and profit values:

- USD/PKR: 280.20

JPY/PKR: 1.87

To arrive at our Target Price, Abbasi & Company (Private) Limited uses following methods:

- Technical Analysis
- Fundamental Analysis

Furthermore, profit and returns are inclusive of all expenses including PMEX Fee, ACPL Fee & Sales Tax

RESEARCH DISSEMINATION POLICY

Abbasi & Company (Private) Limited endeavors to make all reasonable efforts to disseminate research to all eligible clients in a timely manner through either physical or electronic distribution such as email, fax mail etc. Nevertheless, all clients may not receive the material at the same time.

PREPARED BY

Haroon Abdul Razzaq Phone: (+92) 42 38302028 Ext: 116

Email: haroon@abbasiandcompany.com

RESEARCH DEPARTMENT

6 - Shadman, Lahore Phone: (+92) 42 38302028; Ext: 116, 117 Email: research@abbasiandcompany.com web: www.abbasiandcompany.com

HEAD OFFICE

6 - Shadman, Lahore
Phone: (+92) 42 38302028
Email: support@abbasiandcompany.com

web: www.abbasiandcompany.com